U-Box Speaker Station Enclosure

Analog Partyline Intercom Systems

Linking People Together

> U-Box-X6 with KB-702GM* *KB Speaker Station shown for reference only

U-Box-X3, U-Box-X6, and U-Box-RJ45

Key Features and Benefits

- Enclosure for KB speaker station
- Permanently installed or portable
- Integrated handles
- Vertical or angled KB installation
- Desktop or wall mount
- VESA 75 mounting option
- Rugged enclosure
- Available wired for single or dual-channel partyline and 4-wire

Clear-Com Encore[®] is a 2-wire analog partyline system with intuitive plug-and-play design and superior "Clear-Com Sound."

Description

The U-Box is a highly versatile, robust enclosure to convert any Clear-Com KB 4-Gang sized speaker station into a desktop, shelf or wall mount unit for portable or permanent installation. Each version of the U-Box contains all necessary wiring to attach a respective KB device to the enclosure. The U-Box can be mounted flush to a wall or desk with a provided angled mounting bracket. The mounting bracket provides 45° operation of the KB speaker station from horizontal and vertical surfaces. Screw head eyelets are available on both the U-Box and the wall mount for permanent fastening. The U-Box can also be fastened to a VESA 75 universal mount providing a wide range of mounting options available from third party vendors.

Various wiring configurations are available of the U-Box:

U-Box-X3 - Single Channel

The U-Box is equipped with 3-pin male and female XLR connectors on the side of the U-Box, wired in parallel, for a single channel connectivity to a partyline intercom line. Internally, a pre-wired wiring harness is provided for an easy connection to the KB station. U-Box can be series-connected with other Clear-Com user stations and power supply.

U-Box-X6- Dual Channel

The U-Box-X6 is equipped with "Switchcraft[™]-style" 6-pin male and female XLR connectors on the side of the U-Box-X6, wired in parallel, for dual channel connectivity to the partyline intercom line. Internally, a pre-wired wiring harness is provided for an easy connection to the KB station. U-Box-X6 can be series-connected with 6-pin capable Clear-Com stations and accessories, such as the RS-702 beltpack, YC-36 adaptors and dual pair IC-xxx-2P cables.

U-Box-RJ45 - Four Wire for use with EB7-4W

The U-Box-RJ45 includes an etherCON® RJ45 connector and DC power jack mounted on the side panel. Internally, the connectors are wired to a terminal block for effortless connection to the EB7-4W four-wire adaptor. External Power Supply is required to power the U-Box-RJ45.



U-Box Speaker Station Enclosure

Analog Partyline Intercom Systems

Technical Specifications

Connectors U-Box-X3 XLR Partyline: 3-pin XLR-M/F

U-Box-X6 XLR Partyline: "Switchcraft-style"* 6-pin XLR-M/F

U-Box-RJ45 Four-Wire: etherCON RJ45 Input Power Connector: DC 2.1mm Co-axial

Environmental 32° - 158°F (0 - 70°C)

Mounting U-Box

Keyholes Center-to-Center: 4.0in (101.6mm) Keyhole Diameter: 0.318-0.159in (8.08-4.04mm) VESA Sockets Center-to-Center: 2.95in (75mm) VESA Thread Type: M4x10

Mounting Bracket Keyholes Center-to-Center: 5.9in (149.9mm)

Dimensions

U-Box 4.5 x 8.2 x 2.8in (HxWxD) (113.79 x 208.79 x 70.23mm)

U-Box in Mounting Bracket 5.4 x 8.3 x 6.1in (HxWxD) (136.19 x 209.55 x 154.37mm)

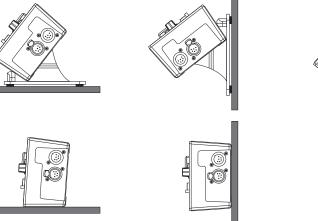
Weight

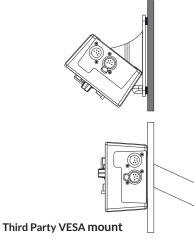
U-Box: 0.71lbs (0.32kg) U-Box with Mounting Bracket: 0.90lbs (0.41kg) U-Box with KB Speaker Station: 1.97lbs (0.89kg)

*IMPORTANT: XLR Connector Compatibility

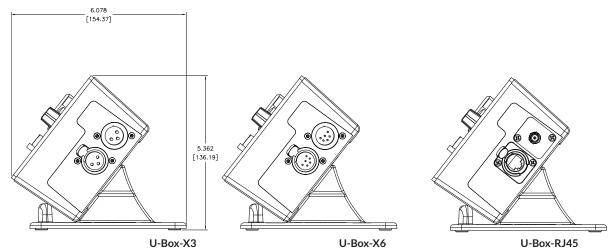
Clear-Com products featuring 6-pin XLR connectors utilize the Switchcraft XLR pin layout. Compatible connectors are available from manufacturers, such as Switchcraft and Neutrik, yet compatibility must be verified. Neutrik 6-pin XLR connectors must include "S" in the part number to ensure compatibility.

Mounting Options:





U-Box (Right-Side View) on Mounting Bracket:

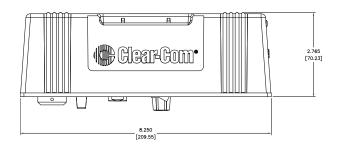




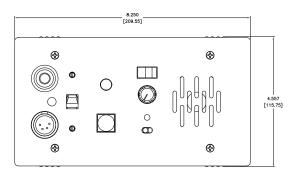
U-Box Speaker Station Enclosure

Analog Partyline Intercom Systems

U-Box Top

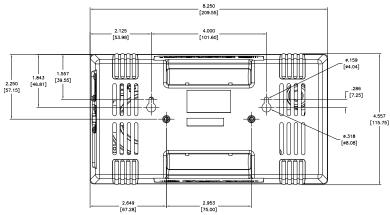


U-Box Front



*KB Speaker Station installed for reference only

U-Box Rear





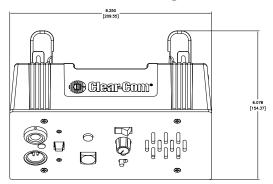
www.clearcom.com/ encore-knowledge-center/

Clear-Com®

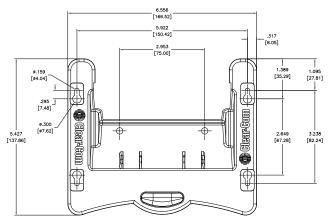
www.clearcom.com

© 2022 Clear-Com LLC. All rights reserved. Clear-Com Encore, Clear-Com, and the Clear-Com logo are registered trademarks of Clear-Com LLC.

U-Box Top on Mounting Bracket



Mounting Bracket Top View



Order Code

U-BOX-X3: Single-Channel

U-BOX-X6: Dual-Channel

U-BOX-RJ45: RJ45 Four-Wire

PSU-EXT-003: Power supply for U-Box-RJ45

U-Box Components

Following included with U-Box:

- 280038Z-SP: Screw Kit to fasten KB / HB - (4 screws) 6-32 x 1/2"
- MECH-00246-SP: Mounting Bracket Kit

Rev: Mar./2022

Notice About Specifications | While Clear-Com makes every attempt to maintain the accuracy of the information contained in its documentation, that information is subject to change without notice. Performance specifications included in this document are design-center specifications and are included for customer guidance and to facilitate system installation. Actual operating performance may vary WARNING: Cancer and Reproductive Harm - www.P65Warnings.CA.Gov